SASFIN BCI OPPORTUNITY EQUITY FUND (A)

MANAGED BY: SASFIN ASSET MANAGERS (PTY) LTD - AUTHORISED FSP 21664

MINIMUM DISCLOSURE DOCUMENT

Errol Shear

30 APRIL 2020



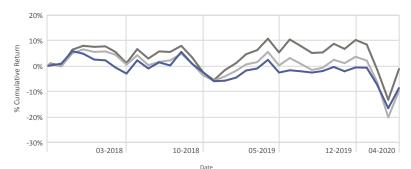
-- INVESTMENT OBJECTIVE

The objective is to identify the best investment opportunities in predominantly the domestic equity market and in doing so deliver long term capital growth and income.

INVESTMENT POLICY

The portfolio's investment strategy focuses on individual stock selection from a bottom-up basis rather than a top-down investment process. The benchmark will be the JSE All Share Index. The manager will aim to identify special opportunities, including companies with potential for increasing dividend yields, companies with attractive return on equity ratios or potential to have strong return on equity ratios and other opportunities where the intrinsic value has not been fully recognized in the share price. The portfolio's equity exposure will always exceed 80% of the portfolio's net asset value with the maximum offshore exposure as per regulatory limits. The portfolio may from time to time invest in listed and unlisted financial instruments such as forward currency, interest rate and exchange rate swap transactions for efficient portfolio management purposes.

PERFORMANCE (Net of Fees)



Sasfin BCI Opportunity Equity Fund (A)

____ ASISA Category Average

Cumulative (%)	1 Year	3 Years	5 Years	10 Years	Since Inception
Fund	-10.87	-	-	-	-8.74
Fund Benchmark	-10.78	-	-	-	-1.23
ASISA Category Average	-14.50	-	-	-	-9.76
Annualised (%)					
Fund	-10.87	-	-	-	-3.34
Fund Benchmark	-10.78	-	-	-	-0.46
ASISA Category Average	-14.50	-	-	-	-3.75

Inception date: 22 Aug 2017

Annualised return is the weighted average compound growth rate over the period measured.

Risk	Sta	tist	ics

Highest and Lowest

Fund	1 Year	3 Years	Calendar	year performance since inception
Standard deviation	16.80%	-	High	5.56%
Maximum drawdown	-18.59%	-	Low	-8.09%

MONTHLY RETURNS

	JAN	FEB	MAR	APR	MAY	JUN	JUL	AUG	SEP	OCT	NOV	DEC	YTD
2020	-0.1	-6.8	-9.9	9.5	-	-	-	-	-	-	-	-	-8.19
2019	1.3	2.9	0.7	3.5	-4.8	0.9	-0.3	-0.6	0.7	1.6	-1.7	1.5	5.56
2018	-0.2	-2.7	-2.4	5.4	-3.2	2.4	-1.1	5.3	-4.4	-3.4	-3.6	0.2	-8.09
2017	-	-	-	-	-	-	-	-	0.7	4.9	-1.0	-2.3	2.21

FUND INFORMATION

Portfolio Manager:

Launch date: 22 Aug 2017 R 140 330 643 Portfolio Value: NAV Price (Fund Inception): 100 cents NAV Price as at month end: 85.36 cents JSE Code: **SBEFA** ZAE000247003 ISIN Number: ASISA Category: SA Equity General FTSE JSE ALSI J203T index Fund Benchmark: Minimum Investment Amount: #Monthly Fixed Admin Fee: R15 excl. VAT on all direct investor accounts with balances of less than R100 000 Valuation: Daily Valuation time: 15:00 Transaction time: 14:00 Regulation 28: No Date of Income Declaration: 30 June/31 December Date of Income Payment: 2nd working day of Jul/Jan

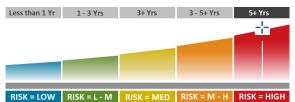
Income Distribution (cpu)

May-19	Jun-19	Jul-19	Aug-19	Sep-19	Oct-19
-	-	-	1.11	-	-
Nov-19	Dec-19	Jan-20	Feb-20	Mar-20	Apr-20
			1.57		

FEE STRUCTURE

0.58% (Incl. VAT) Annual Service Fee: Initial Advisory Fee (Max): 3.45% (Incl. VAT) 0 - 1.15% (if applicable) Annual Advice Fee: Initial Fee: 0.00% (Incl. VAT) Performance Fee: * Total Expense Ratio (TER): Dec 19: 0.87% (PY: 0.86%) Dec 19: 0.00% (PY: 0.00%) Performance fees incl in TER: Portfolio Transaction Cost: Dec 19: 0.19% (PY: 0.16%) **Total Investment Charge:** Dec 19: 1.06% (PY: 1.02%) All percentages include VAT

RISK PROFILE



High Risk

- This portfolio has a higher exposure to equities than any other risk profiled portfolio and therefore tends to carry higher volatility due to high exposure to equity markets.
- Expected potential long term returns are high, but the risk of potential capital losses is high as well, especially over shorter periods.
- Where the asset allocation contained in this MDD reflects offshore exposure the portfolio is exposed to currency risks.
- exposure, the portfolio is exposed to currency risks.

 Therefore, it is suitable for long term investment horizons.

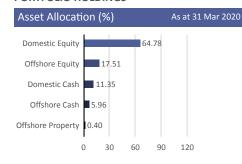


SASFIN BCI OPPORTUNITY EQUITY FUND (A)

MINIMUM DISCLOSURE DOCUMENT | 30 APRIL 2020



PORTFOLIO HOLDINGS



Top Holdings (%) As at 31 Mai	2020
Prosus NV Ordinary Shares - Class N	10.2
Nedgroup Inv Corporate Money Market C2	9.8
Reinet Investments SCA	8.0
Sygnia Itrix MSCI USA ETF	6.7
Naspers Ltd Class N	5.8
Vanguard Total World Stock ETF	4.9
Remgro Ltd	4.3
Anheuser-Busch InBev SA/NV	4.1
African Oxygen Ltd	4.0
Sygnia Itrix Euro Stoxx 50 ETF	3.6

INFORMATION AND DISCLOSURES

Risks

Certain investments - including those involving futures, options, equity swaps, and other derivatives may give rise to substantial risk and might not be suitable for all investors. Where foreign securities are included in the portfolio there may be additional risks such as potential constraints on liquidity and repatriation of funds, macroeconomic risk, political risk, foreign exchange risk, tax risk, settlement risk as well as potential limitations on the availability of market information.

* Total Expense Ratio (TER)

Please note: A higher TER ratio does not necessarily imply a poor return, nor does a low TER imply a good return. The current TER cannot be regarded as an indication of future TER's. Transaction Costs are a necessary cost in administering the Fund and impacts Fund returns. It should not be considered in isolation as returns may be impacted by many other factors over time including market returns, the type of Fund, the investment decisions of the investment manager and the TER. The prior year ("PY") TER and Transaction cost calculations are based upon the portfolios' ratio and cost calculations are based upon their most recent published figures, being 31 December 2019.

Effective Annual Cost:

Boutique Collective Investments adopted the ASISA Standard on Effective Annual Cost ("EAC"). The EAC measure allows you to compare charges on your investments as well as their impact on your investment returns prior to investing. For further information regarding the ASISA Standard on Effective Annual Cost and access to the EAC calculator please visit our website at www bcis co za

#Monthly Fixed Admin Fee: R15 excl. VAT which will apply to all direct investor accounts with balances of less than R100 000 at month end, unless an investor transacts online, in which case no such fee will be levied.

Total Investment Charges

* Total Expense Ratio (TER)	Transactional Cost (TC)	Total Investment Charge (TER & TC)
0.87%	0.19%	1.06%
Of the value of the Fund was incurred as expenses relating to the administration of the Fund.	Of the value of the Fund was incurred as costs relating to the buying and selling of the assets underlying the Fund.	Of the value of the Fund was incurred as costs relating to the investment of the Fund.

FAIS Conflict of Interest Disclosure

Please note that your financial advisor may be a related party to the co-naming partner and/or BCI. It is your financial advisor's responsibility to disclose all fees he/she receives from any related party. The portfolio's TER includes all fees paid by portfolio to BCI, the trustees, the auditors, banks, the co-naming partner, underlying portfolios, and any other investment consultants/managers as well as distribution fees and LISP rebates, if applicable. The portfolio's performance numbers are calculated net of the TER expenses. The investment manager earns a portion of the service charge and performance fees where applicable. In some instances portfolios invest in other portfolios which form part of the BCI Scheme. These investments will be detailed in this document, as applicable.

Investment Manager

Sasfin Asset Managers (Pty) Ltd is an authorised Financial Service Provider FSP 21664.

- -- Additional information, including application forms, annual or quarterly reports can be obtained from BCI, free of charge or can be accessed on our website www.bcis.co.za.
- + Valuation takes place daily and prices can be viewed on our website (www.bcis.co.za) or in the daily newspaper.
- + Actual annual performance figures are available to existing investors on request.
- 4- Upon request the Manager will provide the investor with portfolio quarterly investment holdings reports.

Management Company Information

Boutique Collective Investments (RF) (Pty) Limited Catnia Building, Bella Rosa Village, Bella Rosa Street,

Bellville, 7530

Tel: +27 (0)21 007 1500/1/2

+27 (0)21 914 1880 + Fax: 086 502 5319

+ Email: clientservices@bcis.co.za + www.bcis.co.za

Custodian / Trustee Information

The Standard Bank of South Africa Limited Tel: 021 441 4100



DISCLAIMER

Boutique Collective Investments (RF) (Pty) Ltd ("BCI") is a registered Manager of the Boutique Collective Investments Scheme, approved in terms of the Collective Investments Schemes Control Act, No 45 of 2002 and is a full member of ASISA. Collective Investment Schemes in securities are generally medium to long term investments. The value of participatory interests may go up or down and past performance is not necessarily an indication of future performance. BCI does not guarantee the capital or the return of a portfolio. Collective Investments are traded at ruling prices and can engage in borrowing and scrip lending. A schedule of fees, charges and maximum commissions is available on request. BCI reserves the right to close the portfolio to new investors and reopen certain portfolios from time to time in order to manage them more efficiently. Additional information, including application forms, annual or quarterly reports can be obtained from BCI, free of charge. Performance figures quoted for the portfolio are from Morningstar, as at the date of this minimum disclosure document for a lump sum investment, using NAV-NAV with income reinvested and do not take any upfront manager's charge into account. Income distributions are declared on the ex-dividend date. Actual investment performance will differ based on the initial fees charge applicable, the actual investment date, the date of reinvestment and dividend withholding tax. BCI retains full legal responsibility for the third party named portfolio. Although reasonable steps have been taken to ensure the validity and accuracy of the information in this document, BCI does not accept any responsibility for any claim, damages, loss or expense, however it arises, out of or in connection with the information in this document, whether by a client, investor or intermediary. This document should not be seen as an offer to purchase any specific product and is not to be construed as advice or guidance in any form whatsoever. Investors are encouraged to obtain independent