## SASFIN BCI OPTIMAL INCOME FUND (A)

MANAGED BY: SASFIN ASSET MANAGERS (PTY) LTD - AUTHORISED FSP 21664

MINIMUM DISCLOSURE DOCUMENT

30 APRIL 2020



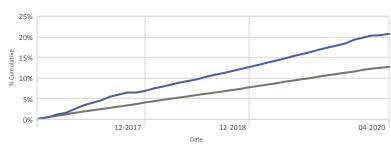
## INVESTMENT OBJECTIVE

The Sasfin BCI Optimal Income Fund is a specialist income generating portfolio which aims to preserve capital and provide investors with an optimal income yielding investment which will substantially track the short-term interest rate cycle. The portfolio will aim to provide an average after-tax yield in excess of that received from money market portfolios.

# INVESTMENT POLICY

In order to achieve its objective the portfolio will predominantly invest in a diversified range of local and global dividend yielding equity securities and non-equity securities, including redeemable preference shares, liquid instruments and other interest bearing securities and instruments. The portfolio may from time to time invest in listed and unlisted financial instruments. The manager may only include the following unlisted financial instruments for efficient portfolio management purposes: forward currency, interest rate and exchange rate swap transactions. The portfolio's maximum exposure to equity securities will be 10% of its net asset value whilst its maximum unhedged offshore exposure will be 25% of its net asset value. When investing in foreign equity securities, the intention is that all currency and interest rate exposure is hedged with large, established and reputable banks to reduce the risk in the portfolio. The underlying investment returns are distributed as predominantly Rand denominated foreign dividends.

## **PERFORMANCE (Net of Fees)**



Sasfin BCI Optimal Income Fund (A)

Fund Benchmark

Cumulative (%)	1 Year	3 Years	5 Years	10 Years	Since Inception
Fund	5.20	17.77	-	-	20.70
Fund Benchmark	3.37	11.01	-	-	12.75
Annualised (%)					
Fund	5.20	5.60	-	-	5.76
Fund Benchmark	3.37	3.54	-	-	3.64

Inception date: 22 Dec 2016

Annualised return is the weighted average compound growth rate over the period measured.

**Highest and Lowest** 

## **Risk Statistics**

Fund	1 Year	3 Years	Calendar yea	ar performance since inception
Standard deviation	0.56%	0.57%	High	6.65%
Maximum drawdown	-	-0.02%	Low	5.39%

## **MONTHLY RETURNS**

	JAN	FEB	MAR	APR	MAY	JUN	JUL	AUG	SEP	OCT	NOV	DEC	YTD
2020	0.4	0.5	0.1	0.2	-	-	-	-	-	-	-	-	1.16
2019	0.5	0.4	0.4	0.5	0.5	0.4	0.5	0.5	0.4	0.5	0.4	0.8	5.91
2018	0.5	0.4	0.4	0.5	0.3	0.4	0.5	0.4	0.4	0.4	0.5	0.4	5.39
2017	0.4	0.6	0.4	0.9	0.9	0.6	0.6	0.8	0.5	0.5	0.0	0.3	6.65
2016	-	-	-	-	-	-	-	_	-	-	-	-	0.00

## **FUND INFORMATION**

Portfolio Manager: Philip Bradford Launch date: 22 Dec 2016 Portfolio Value: R 1 339 582 065 NAV Price (Fund Inception): 100 cents NAV Price as at month end: 102.68 cents JSE Code: **IBOFA** ISIN Number: ZAE000223038 ASISA Category: SA Multi Asset Income Fund Benchmark: 55% of SARB Reporate Minimum Investment Amount: #Monthly Fixed Admin Fee: R15 excl. VAT on all direct investor accounts with balances of less than R100 000 Valuation: Daily Valuation time: 15:00 Transaction time: 14:00 Regulation 28: No Date of Income Declaration: Monthly Date of Income Payment: 2nd working day of new month

### Income Distribution (cpu)

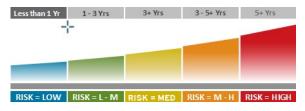
May-19	Jun-19	Jul-19	Aug-19	Sep-19	Oct-19
1.03	0.17	0.17	1.06	0.17	0.21
Nov. 10					
Nov-19	Dec-19	Jan-20	Feb-20	Mar-20	Apr-20

## **FEE STRUCTURE**

1.73% (Incl. VAT) Annual Service Fee: Initial Advisory Fee (Max): 3.45% (Incl. VAT) 0 - 1.15% (if applicable) Annual Advice Fee: Initial Fee: 0.00% (Incl. VAT) Performance Fee:

\* Total Expense Ratio (TER): Dec 19: 1.79% (PY: 1.77%) Dec 19: 0.00% (PY: 0.00%) Performance fees incl in TER: Portfolio Transaction Cost: Dec 19: 0.00% (PY: 0.00%) **Total Investment Charge:** Dec 19: 1.79% (PY: 1.77%) All percentages include VAT

## **RISK PROFILE**



## Low - Medium Risk

- This portfolio has relatively low equity exposure, resulting in relatively low volatility compared to higher risk portfolios.

  Where the asset allocation contained in this MDD reflects offshore
- exposure, the portfolio is exposed to currency risks.
  The portfolio is exposed to default and interest rate risks.
  Therefore, it is suitable for medium term investment horizons.
- The expected potential long term investment returns may be lower over the medium to long term than higher risk portfolios.

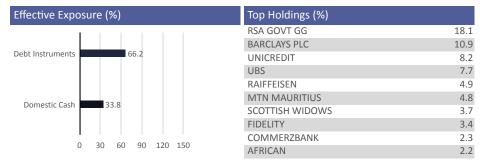


## SASFIN BCI OPTIMAL INCOME FUND (A)

MINIMUM DISCLOSURE DOCUMENT | 30 APRIL 2020



#### PORTFOLIO HOLDINGS



### INFORMATION AND DISCLOSURES

#### Risks

Certain investments - including those involving futures, options, equity swaps, and other derivatives may give rise to substantial risk and might not be suitable for all investors. Where foreign securities are included in the portfolio there may be additional risks such as potential constraints on liquidity and repatriation of funds, macroeconomic risk, political risk, foreign exchange risk, tax risk, settlement risk as well as potential limitations on the availability of market information.

### \* Total Expense Ratio (TER)

Please note: A higher TER ratio does not necessarily imply a poor return, nor does a low TER imply a good return. The current TER cannot be regarded as an indication of future TER's. Transaction Costs are a necessary cost in administering the Fund and impacts Fund returns. It should not be considered in isolation as returns may be impacted by many other factors over time including market returns, the type of Fund, the investment decisions of the investment manager and the TER. The prior year ("PY") TER and Transaction cost calculations are based upon the portfolios' ratio and cost calculations are based upon their most recent published figures, being 31 December 2019.

#### Effective Annual Cost:

Boutique Collective Investments adopted the ASISA Standard on Effective Annual Cost ("EAC"). The EAC measure allows you to compare charges on your investments as well as their impact on your investment returns prior to investing. For further information regarding the ASISA Standard on Effective Annual Cost and access to the EAC calculator please visit our website at www.bcis.co.za.

#Monthly Fixed Admin Fee: R15 excl. VAT which will apply to all direct investor accounts with balances of less than R100 000 at month end, unless an investor transacts online, in which case no such fee will be levied.

### **Total Investment Charges**

* Total Expense Ratio (TER)	Transactional Cost (TC)	Total Investment Charge (TER & TC)
1.79%	0.00%	1.79%
Of the value of the Fund was incurred as expenses relating to the administration of the Fund.	Of the value of the Fund was incurred as costs relating to the buying and selling of the assets underlying the Fund.	Of the value of the Fund was incurred as costs relating to the investment of the Fund.

## **FAIS Conflict of Interest Disclosure**

Please note that your financial advisor may be a related party to the co-naming partner and/or BCI. It is your financial advisor's responsibility to disclose all fees he/she receives from any related party. The portfolio's TER includes all fees paid by portfolio to BCI, the trustees, the auditors, banks, the co-naming partner, underlying portfolios, and any other investment consultants/managers as well as distribution fees and LISP rebates, if applicable. The portfolio's performance numbers are calculated net of the TER expenses. The investment manager earns a portion of the service charge and performance fees where applicable. In some instances portfolios invest in other portfolios which form part of the BCI Scheme. These investments will be detailed in this document, as applicable.

## Investment Manager

Sasfin Asset Managers (Pty) Ltd is an authorised Financial Service Provider FSP 21664.

- -- Additional information, including application forms, annual or quarterly reports can be obtained from BCI, free of charge or can be accessed on our website www.bcis.co.za.
- + Valuation takes place daily and prices can be viewed on our website (www.bcis.co.za) or in the daily newspaper.
- + Actual annual performance figures are available to existing investors on request.
- 4- Upon request the Manager will provide the investor with portfolio quarterly investment holdings reports.

## **Management Company Information**

Boutique Collective Investments (RF) (Pty) Limited Catnia Building, Bella Rosa Village, Bella Rosa Street, Bellville, 7530

Tel: +27 (0)21 007 1500/1/2

+27 (0)21 914 1880 + Fax: 086 502 5319

+ Email: clientservices@bcis.co.za + www.bcis.co.za

## **Custodian / Trustee Information**

The Standard Bank of South Africa Limited Tel: 021 441 4100



## DISCLAIMER

Boutique Collective Investments (RF) (Pty) Ltd ("BCI") is a registered Manager of the Boutique Collective Investments Scheme, approved in terms of the Collective Investments Schemes Control Act, No 45 of 2002 and is a full member of ASISA. Collective Investment Schemes in securities are generally medium to long term investments. The value of participatory interests may go up or down and past performance is not necessarily an indication of future performance. BCI does not guarantee the capital or the return of a portfolio. Collective Investments are traded at ruling prices and can engage in borrowing and scrip lending. A schedule of fees, charges and maximum commissions is available on request. BCI reserves the right to close the portfolio to new investors and reopen certain portfolios from time to time in order to manage them more efficiently. Additional information, including application forms, annual or quarterly reports can be obtained from BCI, free of charge. Performance figures quoted for the portfolio are from Morningstar, as at the date of this minimum disclosure document for a lump sum investment, using NAV-NAV with income reinvested and do not take any upfront manager's charge into account. Income distributions are declared on the ex-dividend date. Actual investment performance will differ based on the initial fees charge applicable, the actual investment date, the date of reinvestment and dividend withholding tax.BCI retains full legal responsibility for the third party named portfolio. Although reasonable steps have been taken to ensure the validity and accuracy of the information in this document, BCI does not accept any responsibility for any claim, damages, loss or expense, however it arises, out of or in connection with the information in this document, whether by a client, investor or intermediary. This document should not be seen as an offer to purchase any specific product and is not to be construed as advice or guidance in any form whatsoever. Investors are encouraged to obtain independent p